











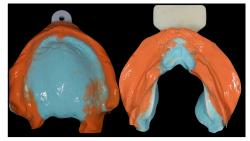


_

Name: Trautomert plan No. 1 Objective: Upper metal hased complete denture Lower metal hased complete denture fitted to LL3 impliest Locator IUR3 impliest on the National Complete denture (IUR) impliest Locator IUR3 impliest on the National Complete denture fitted to LL3 impliest Locator IUR3 impliest on the National Complete denture fitted to LL3 impliest Locator IUR3 impliest.			Professed Sines	cepted: 5/11/9021					
			rivet -						
MEASE	MARY SHIP THE PATENT AT	TMDS ON	TIME IT TO	at y ton vi	225.35	IMPT			
TEASE	MAKE SURE DENTATE PHOTO	S ARE SU	PLED			Vine fine		Tab and	
var	Treatment and recall	Pee (K)	required (Hours)	Appointme	Yere	Time Cap	Laboratory to produce	implant parts fee (IC)	
L	Cercultation Primary impressions - 1/11/2021	750	18			2 weeks	Special trays Primary time	0	Treatment
2.	Definitive impressions Upper alginate Lower Zinc Oxide Primary films	750	1 N			2 weeks	Rims an CRA	568	
3.	Jan registration - CSA RIMS	750	18	_		2 weeks	Tryin	3750	planning card
4.	Trial insertion	790	1 N			Cuests	Rook - metal base for both upper and lower - maximum strength Make sure-enough space for locator housing in lower fortrant— similar to CD and CE designs	0	
5.	Insertion - fit - care in Locator attachments into the lower denture	1900	2			1 week		0	Fee £11,569 GBP
6.	Series	750	1%			1 week		0	
7.	Review 2	580	1					0	
8.	Contingency - planning, additional reviews etc.	1800	2					0	
Total	e (11 569	7250				12 weeks		4329	

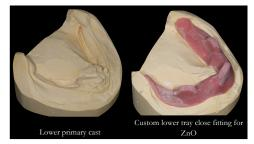
8

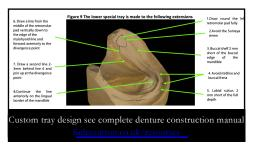
Visit 1 Primary impressions



Visit 2 Working impressions















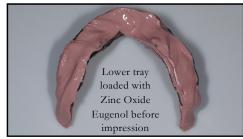


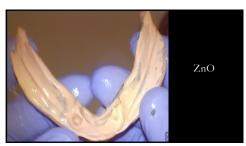


Greenstick on buccal shelves manually border moulded as patient could not perform "EE" and "OO" sounds









Visit 3
Registration
(using wax rims and central bearing apparatus)







Visit 4 Denture try in







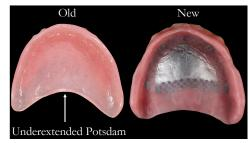


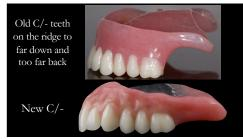
















41

Visit 5 C/C fitting






















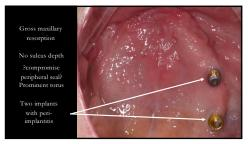




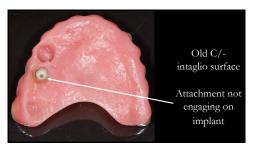






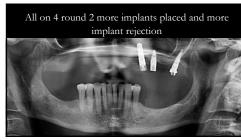















Wish list

- "To feel confident and wear denture that fits to my mouth"
- "To be able to eat without being frightened of losing denture"
- · "To talk and smile with ease"
- "To look a little like I did

6







Visit 1 Primary impressions









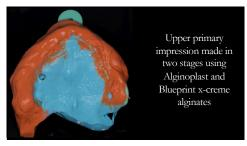










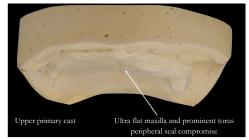


























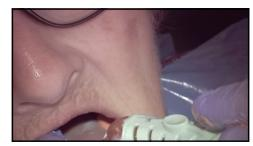


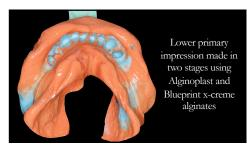












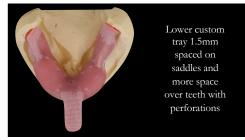


Visit 2 Working impressions Primary jaw registration

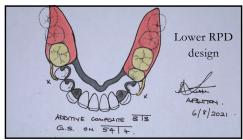













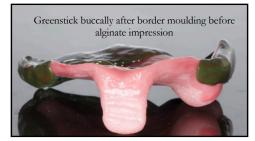




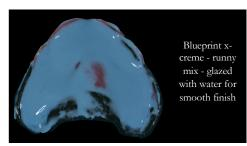








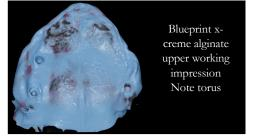





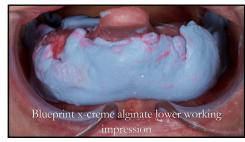














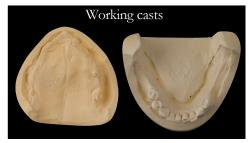


119



Primary jaw registration rims trimmed to OVD to enable central bearing apparatus set up



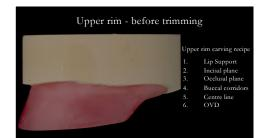


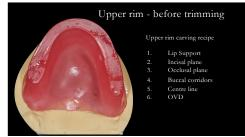


Visit 3
Registration
(upper wax rim and central bearing apparatus)











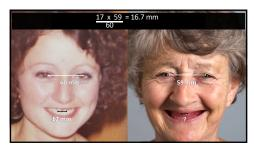

























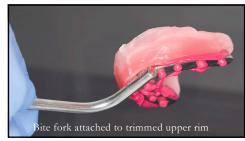


1/17



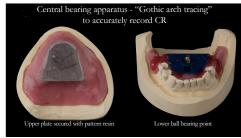




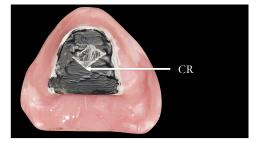
























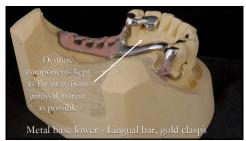


158

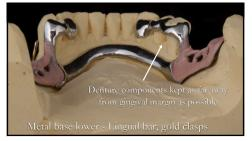


bearing apparatus fixed together



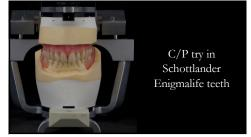


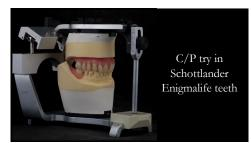






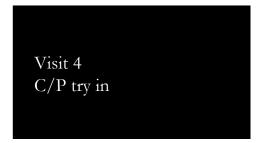


















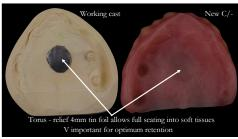


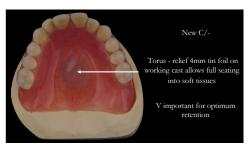





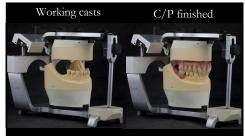


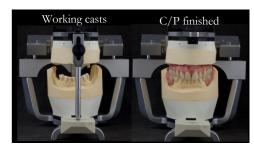


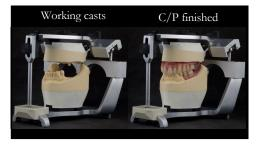


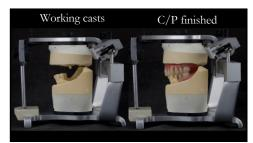
















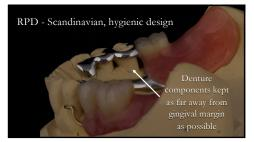


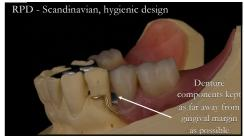






































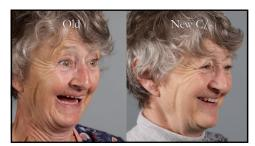





























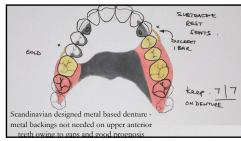






Treatment plan and consent letter				
The second secon		The second secon	The state of the s	
	Bernard Controller (1997) and the controller		Fee £6	5,753 GBP




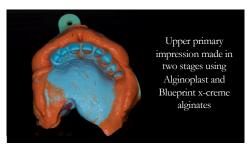


227

Visit 1 Primary impressions



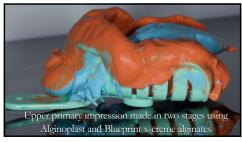




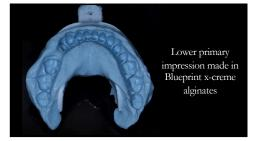


Upper primary impression made in two stages using Alginoplast and Blueprint xcreme alginates

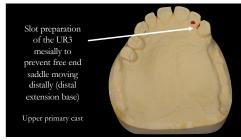
232

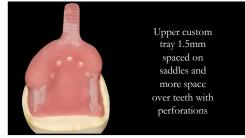




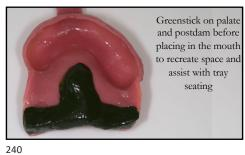


Visit 2 Working impressions

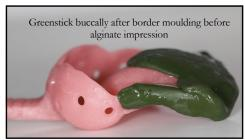






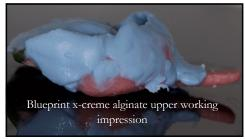














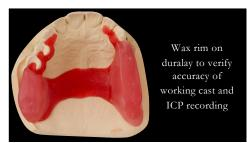


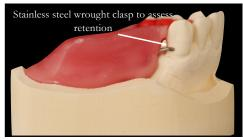




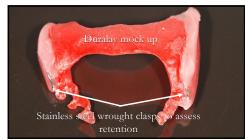
Visit 3 Verification jig Occlusal registration

250

















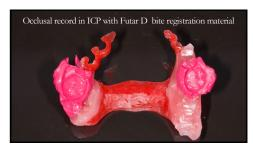








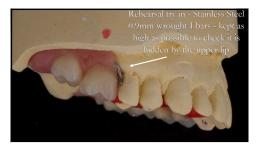












Visit 4
Tooth try in on duralay base















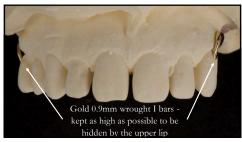












Visit 5 Metal base try in

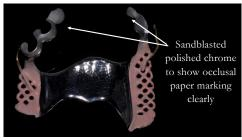
283













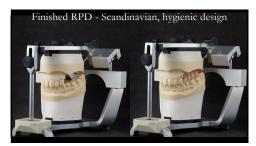
Adjustment of metal until occlusion is in ICP i.e. the occlusion is the same with and without the metal framework





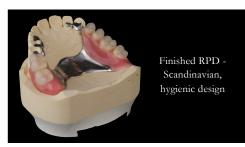
























































"I am really pleased with my new teeth, they look great and I can't stop smiling"

319



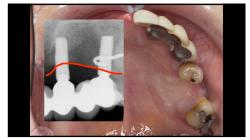
Beryl





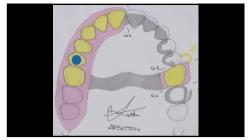




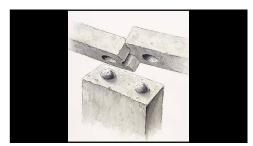




























338



"I can forget about them"

